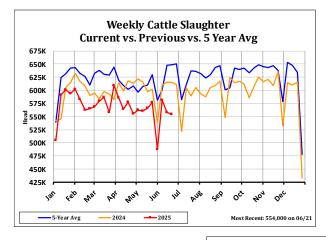
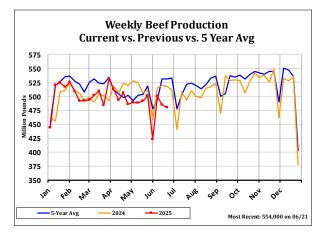
Futures Analysis & Forecasting

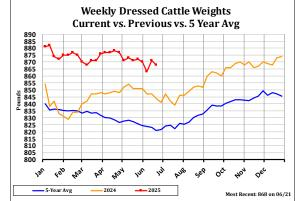
## USDA CATTLE SLAUGHTER & BEEF PRODUCTION REPORT Friday, June 20, 2025

Cattle Slaughter - Recent History										
	Slaughter				Beef Production					
			Year Ago %	5 Year			Year Ago %	5 Year		
Date	Current	Year Ago	Change	Average	Current	Year Ago	Change	Average		
	Head	Head		Head	Mil Lbs	Mil Lbs		Mil Lbs		
5/17/2025	566,109	596,918	-5.2%	610,302	491.9	507.1	-3.0%	503.7		
5/24/2025	576,278	602,136	-4.3%	629,523	501.5	511.2	-1.9%	518.5		
5/31/2025	487,605	538,910	-9.5%	581,167	423.2	458.0	-7.6%	477.8		
6/7/2025	581,299	609,797	-4.7%	601,164	500.8	515.6	-2.9%	494.2		
6/14/2025(e)	558,000	615,083	-9.3%	647,448	484.9	519.6	-6.7%	531.6		
6/21/2025(e)	554,000	615,577	-10.0%	648,655	480.1	518.3	-7.4%	531.2		

Cattle Slaughter - Recent History									
	Cattle Dressed Weights								
			Year Ago %	5 Year					
Date	Current	Year Ago	Change	Average					
	Lbs	Lbs		Lbs					
5/17/2025	871	851	2.4%	827.4					
5/24/2025	872	851	2.5%	825.8					
5/31/2025	870	851	2.2%	824.4					
6/7/2025	863	847	1.9%	823.8					
6/14/2025(e)	871	847	2.8%	823.0					
6/21/2025(e)	868	844	2.8%	821.0					







\*\*\*This report includes information from sources believed to be reliable and accurate as of the date of this publication, but no independent verification has been made and we do not guarantee its accuracy or completeness. Opinions expressed are subject to change without notice. This report should not be construed as a request to engage in any transaction involving the purchase or sale of a futures contract and/or commodity option thereon. The risk of loss in trading futures contracts or commodity options can be substantial, and investors should carefully consider the inherent risks of such an investment in light of their financial condition. Any reproduction or retransmission of this report without the express written consent of The Hightower Report is strictly prohibited.