USDA WEEKLY EXPORT INSPECTIONS September 30, 2024

Data for the Week Ending: September 26, 2024

Soybeans								
		Wk Pace to Hit	Cumulative		Percent of USDA Est		Current In	
Week Ending	Current		Commonst Ma	Year Ago	Current	5 Year Avg		
26-Sep	675,749	1,002,948	1,921,933	1,989,468	3.8%	4.6%	24.830	
19-Sep	498,586	996,595	1,232,080	1,311,682	2.4%	3.2%	18.320	
12-Sep	473,276	987,863	674,581	803,685	1.3%	1.7%	17.390	
5-Sep	365,003	976,637	262,457	373,668	0.5%	0.5%	13.412	
29-Aug	-	-	-	-	-	-	-	
2024-25 Marketina	Year							

2024-25	wiui	Reting	16

Com									
			Cumulative		Percent of USDA Est		Current In		
Week Ending	Current	Wk Pace to Hit USDA Est.	Current Yr	Year Ago	Current	5 Year Avg	Current In Millon Bu.		
26-Sep	1,140,079	1,140,900	3,330,810	2,693,273	5.7%	3.5%	44.883		
19-Sep	1,150,305	1,141,847	2,143,252	2,023,149	3.7%	2.5%	45.285		
12-Sep	568,915	1,142,022	992,629	1,312,544	1.7%	1.5%	22.397		
5-Sep	839,298	1,129,971	468,626	636,221	0.8%	0.5%	33.042		
29-Aug	-	-	-	-	-	-	-		
		· · · · · ·		-					

2024-25 Marketing Year

Wheat								
		Wk Pace to Hit	Cumulative		Percent of USDA Est		Current In	
Week Ending	Current	USDA Est.	Current Yr	Year Ago	Current	5 Year Avg		
26-Sep	536,929	294,401	8,234,645	6,092,462	36.7%	34.0%	19.729	
19-Sep	722,608	299,581	7,684,956	5,663,688	34.2%	31.8%	26.551	
12-Sep	588,785	308,404	6,941,699	5,177,976	30.9%	29.3%	21.634	
5-Sep	620,802	313,914	6,350,683	4,755,337	28.3%	26.7%	22.811	
29-Aug	602,690	319,660	5,736,345	4,348,348	25.6%	24.6%	22.145	
2024-25 Marketing	Year	ř		•		•		

Top Destinations

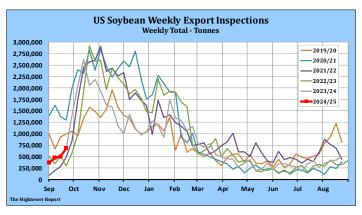
Soybeans		Corn		Wheat	
Total	675,749	Total	1,140,079	Total	
China	199,648	Mexico	400,946	Philippines	
Germany	132,336	Japan	272,453	South Korea	1
Egypt	63,673	Colombia	247,607	Chile	
Bangladesh	56,009	Spain	71,499	Mexico	
Portugal	49,497	Panama	44,761	Burma	

See Charts on Page 2!

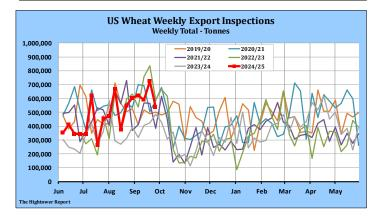
This report includes information from sources believed to be reliable and accurate as of the date of this publication, but no independent verification has been made and we do not guarantee its accuracy or completeness. Opinions expressed are subject to change without notice. Any information or recommendation contained herein: (i) is not based on, or tailored to, the commodity interest or cash market positions or other circumstances or characterizations of particular investors or traders; (ii) is not customized or personalized for any such investor or trader; and (iii) does not take into consideration, among other things, risk tolerance, net worth, or available risk capital. Any use or reliance upon the information or recommendations is at the sole discretion and election of the subscriber. The risk of loss in trading futures contracts or commodity options can be substantial, and traders should carefully consider the inherent risks of such trading in light of their financial condition. Any reproduction or retransmission of this report without the express written consent of The Hightower Report is strictly prohibited.

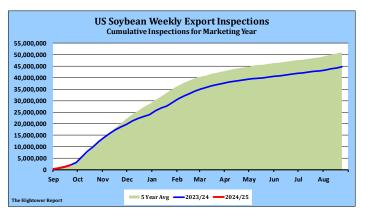
The Hightower Report

Futures Analysis & Forecasting

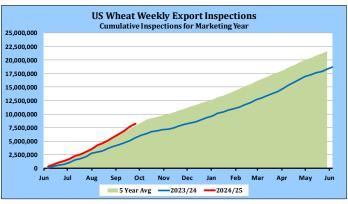












This report includes information from sources believed to be reliable and accurate as of the date of this publication, but no independent verification has been made and we do not guarantee its accuracy or completeness. Opinions expressed are subject to change without notice. Any information or recommendation contained herein: (i) is not based on, or tailored to, the commodity interest or cash market positions or other circumstances or characterizations of particular investors or traders; (ii) is not customized or personalized for any such investor or trader; and (iii) does not take into consideration, among other things, risk tolerance, net worth, or available risk capital. Any use or reliance upon the information or recommendations is at the sole discretion and election of the subscriber. The risk of loss in trading futures contracts or commodity options can be substantial, and traders should carefully consider the inherent risks of such trading in light of their financial condition. Any reproduction or retransmission of this report without the express written consent of The Hightower Report is strictly prohibited.

USDA WEEKLY EXPORT INSPECTIONS September 30, 2024